International Journal of Advanced Information Science and Technology (IJAIST) ISSN: 2319:2682 Vol.4, No.11, November 2015 DOI:10.15693/ijaist/2015.v4i2.289-299

Automobiles Scrutizing System By E-Bit Map Assist Protocol In Wireless Sensor Network

S.Shibila

PG Student

Sri Muthukumaran Institute of technology

Abstract- Recent advances in wireless sensor networking

(WSN) techniques have inspired interest within the

S.Rajes Kannan

Assisstant Professor Sri Muthukumaran Institute of technology

Control (MAC) protocol, Vehicle Health Monitoring (VHM), Wireless Sensor Networks.

Introduction:

A wireless sensor network (WSN) consists of spatially disseminated autonomous sensors to monitor physical or environmental conditions, to pass their data through the network to a main location. A sensor network is composed of a large number of sensor nodes, which are densely deployed. The number of nodes in a sensor network can be several orders of magnitude higher than the nodes. Sensor nodes are limited in **power**, computational capacities and memory [1]. In the recent years, the rapid technological advances in small electro-mechanical systems, low power and extremely integrated digital natural philosophy, tiny scale energy provides, small microprocessors, and low power radio technologies have created low power, low cost, and multifunctional wireless sensing element devices. These devices will collect the information by sensing the close conditions in its neck of the woods and send the perceived knowledge to the sink or base station on the pre-established routes through multiple wireless hops. These sensing element devices run on a little battery, a tiny chip, a radio transceiver, and a

development of car health watching (VHM) systems. Energy potency is one amongst the foremost vital style factors for the WSNs. In earlier analysis, associate degree energy-efficient cluster-based accommodative Time-Division Multiple-Access (TDMA) Medium-Access-Control (MAC) protocol, named EA-TDMA, has been developed by the authors for the aim of communication between the sensors placed in a very vehicle wagon. This paper proposes another new protocol, named E-BMA that achieves even higher energy potency for low and medium traffic by minimizing the idle time throughout the rivalry amount. Additionally to vehicle applications, the EA-TDMA and E-BMA protocols square measure appropriate for generic wireless digital communication functions. Each analytical and simulation results for the energy consumption of TDMA, EA-TDMA, BMA, and E-BMA are bestowed during this paper to demonstrate the prevalence of the E-BMA protocols. In Vehicle monitoring system, sensors are used to monitor the failures in the vehicles and transmit the information to the base station. A wireless sensor network, the new cluster-based MAC scheme is called Energy Efficient Bit-Map- Assisted (E-BMA) protocol.

set of transducers. Typically these sensors square

measure equipped with processing and communication capabilities [3]. The emergence of those low price and small sized wireless sensing element devices has motivated intensive analysis within the last decade that addresses the potential of collaboration among sensors in knowledge gathering and process, that light-emitting diode to the invention of Wireless sensing element Networks (WSNs). With the increasing readying of enormous sensing element networks, we have a tendency to envision them to be multipurpose with sensing element nodes that exploit their multiple sensing capabilities to serve a good vary of applications like target pursuit for the military ; surround watching in forests ; detecting wetness levels in agriculture; watching the statistics of the patient in health watching transport and traffic watching ; building and industrial monitoring; explosion detection; intrusion detection; so on. However, the sensing element output of every application anticipates a varied knowledge delivery service from the network infrastructure. For instance, the knowledge of a possible chemical leak is more necessary than knowing that everything is ok, and also the info ought to be extremely reliable with an occasional latency.

Similarly, in forest watching applications, the sensing element knowledge that contains an abnormally extreme temperature ought to be delivered to the bottom station with a high dependableness in limited time length, since it is often a proof of a fireplace. On the opposite hand the temperature information that's within the vary of traditional temperature levels are often delivered to the bottom station with a certain delay and loss share. The time period application, in conjunction with the introduction of imaging and video sensors, has posed extra challenges. for example, the transmission of imaging and video knowledge needs careful handling so as to confirm that end-to-end delay is within the suitable vary which the variation in such delays is appropriate. These examples manifest that sensing element network applications have periodic (non real time: NRT) and demanding knowledge (real time: RT). Vital knowledge is delay sensitive and it's to be delivered to the bottom station with high dependableness so immediate remedial and defensive actions are often taken. Whereas, periodic knowledge is delay tolerant and a definite loss percentage is tolerable on delivery.

The delay and reliability square measure the performance metrics and square measure sometimes noted because the QoS needs of the critical knowledge [4]. Therefore, power strained sensor networks for real time applications demand energy and QoS aware routing protocol to deliver vital knowledge with low latency and high reliability. Thus, QoS routing is a vital topic in sensing element network analysis and also the WSN analysis community has centered thereon. This paper in short reviews the varied QoS based mostly routing protocols that are projected for the WSN to that of an E-BMA based protocol routing. In we have a tendency to gift the taxonomy of routing protocols supported the protocol operation.

Problem Statement:

A basic barrier to achieving acceptable levels of performance in large-scale WSNs is energy potency. Wireless sensors have restricted energy provide and square measure typically deployed in environments wherever recharging is either not possible or too pricey. As an example, for a WSN resolution to be possible for repository establishments like national museums, electric battery operated sensing element node, deployed among every exhibit, should have a time period of 3 years. National museums square measure typically terribly giant, and thus, tens of many thousands of sensors square measure required to watch the setting conditions in every exhibit.

Protocol style for WSNs has received much more attention than different style problems. Protocol style tries to boost energy potency by accepted a trade-off on different aspects of network performance, like information measure potency, latency, and QoS. Energy-aware networking protocols will offer larger energy consumption reduction than optimization of the hardware. Algorithmic modifications will usually lead to vital energy savings. It's acknowledge that communication of information over wireless links consumes far more energy than sensing and processing.

The energy potency needs of WSNs create a good challenge for Medium Access management (MAC) protocol style. Recent studies have projected many WSN-specific energy-efficient waterproof schemes. Waterproof schemes for wireless networks square measure typically classified into 2 Categories, contention-based and contention-free. Contentionbased schemes square measure wide applied to unintended wireless networks as a result of simplicity and an absence of synchronization needs. Such Associate in nursing example is that the IEEE 802.11 wireless local area network normal, that is meant for minimum delay and most output. Ancient contentionbased schemes need sensing element nodes to stay their radios on to receive potential incoming messages. Therefore, such schemes don't seem to be

energy-efficient owing to idle listening. Contentionfree schemes, referred to as reservation-based or scheduling-based schemes, try and sight the neighboring radios of every node before allocating collision-free channels to a link. Time Division Multiple Access (TDMA) is Associate in nursing example of a contention-free theme.

The major sources of energy waste square measure idle listening, collision, overhearing, and management packet overhead. The radio of a sensing element node will operate in four completely different modes: Transmit Receive, Idle, and Sleep. Idle listening dissipates tidy energy, virtually adequate 50-100% of the energy consumed in receive mode. A collision happens once a transmitted packet is destroyed and retransmission is needed. Overhearing refers to the condition that a node receives a packet sent to others. The management packet overhead is that the energy consumed in sending the management packet.

The use of TDMA-based waterproof schemes is viewed as a natural alternative for sensing element networks as a result of radios are often turned off throughout idle times so as to conserve energy. Additionally, dividing the sensing element network into non-overlapping teams of nodes, a method brought up as agglomeration, is an efficient technique for achieving high levels of energy potency and quantifiability. Agglomeration solutions square measure usually combined with TDMA-based schemes to scale back the value of idle listening.

A cluster-based technique, LEACH, applies TDMA among a cluster. The whole network is split into nonoverlapping clusters. There's a cluster head among every cluster. Rather than sending the information to the bottom station directly, the sensors send their information to the cluster-head.

The cluster head relays the information to the worldwide base station. LEACH indiscriminately rotates the cluster head to distribute the energy consumption equally among all sensors within the network. LEACH assumes all nodes have information to transmit to the cluster head in any respect times. Below this condition, TDMA planning uses the information measure with efficiency.

TDMA-based solutions typically perform well below high traffic load conditions. A high traffic load means that all nodes continuously have information to transmit, that isn't a natural behavior for event-driven applications. With typical TDMA, once a node has no information to send, it still needs to activate the radio throughout its regular slots. Below this condition, the node operates in idle node that is Associate in nursing energy-consuming operation. The Energy-efficient TDMA (E-TDMA) extends the traditional TDMA to scale back the energy consumption owing to idle listening: once a node has no information to transmit, it keeps its radio off throughout its allotted time slots. However, the cluster head needs to carry on the radio throughout all the time slots. Once there's no incoming packet throughout Associate in nursing idle interval, the cluster head operates within the idle mode and wastes energy. Additionally, dynamical the interval allocations and frame lengths dynamically in step with the unpredictable variations of sensing element networks is sometimes laborious for TDMAbased schemes [7].

In this paper, we have a tendency to 1st propose

Associate in Nursing energy-efficient and strong intra-cluster communication bit-map power-assisted (BMA) waterproof protocol for large-scale clusterbased WSNs so derive 2 completely different energy analytical models for BMA, typical TDMA, and energy economical TDMA (E-TDMA) once used as intra-cluster waterproof schemes. BMA is meant for event-driven sensing applications, that is, sensing element nodes forward information to the cluster head given that vital events square measure ascertained. additionally, BMA has low complexness, its planning changes dynamically in step with the unpredictable variations of sensing element networks, and reduces the energy wastes owing to idle listening and collisions whereas maintaining a decent low latency performance.

II. PROTOCOL DESCRIPTION: A. BMA

1) The main objective in planning the Bit-Map-Assisted (BMA) Mac protocol is to cut back the energy wastes owing to idle listening and collisions whereas maintaining a decent low-latency performance. The operation of BMA is split into rounds, as in LEACH [6]. Every spherical consists of a cluster set-up part and a steady-state part. A whole spherical is represented by the highest diagram in Fig. 1.

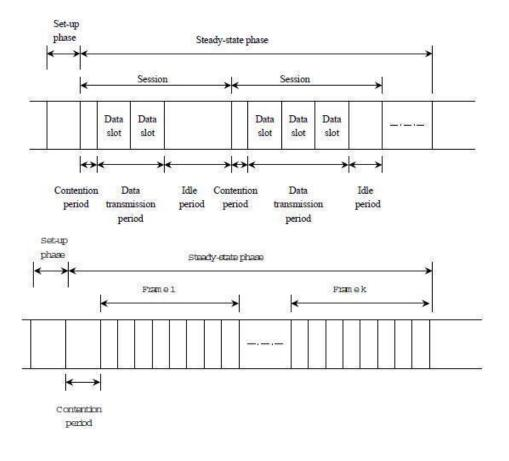
1) Cluster Set-Up Phase: we have a tendency to assume the same cluster formation algorithmic program as drained LEACH [6]. Throughout the setup part, every node should decide whether or not it might become a cluster-head, supported its energy. Electoral cluster-heads broadcast a billboard message to any or all different nodes claiming to be the new cluster-heads by victimization non-persistent CSMA. Next, every non-cluster-head node joins the cluster

International Journal of Advanced Information Science and Technology (IJAIST)ISSN: 2319:2682Vol.4, No.11, November 2015DOI:10.15693/ijaist/2015.v4i2.289-299

within which communications with the cluster-head needs the minimum quantity of energy. Once the clusters area unit designed, the system enters into the steady-state part.

2) Steady-State Phase: The steady-state part is split into sessions. The period of every session is fastened. Every session consists of a rivalry amount, a knowledge transmission amount and an idle amount. Presumptuous that there are a unit noncluster-head node at intervals a cluster, then the rivalry amount consists of specifically slots. Since every supply node doesn't forever have knowledge to send, the info transmission amount is variable. However, in every session, the info transmission amount and the idle periods is fastened to a continuing (implementation) worth. During this paper, we have a tendency to assume that each one the info Slots have identical size. Hence, the amount of knowledge slots in every session depends on the Quantity of knowledge required to be sent.

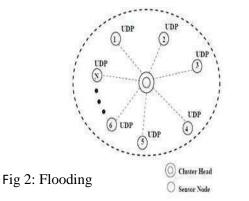
Cluster Set-Up Phase: we have a tendency to assume the same cluster formation algorithmic program as drained LEACH [6]. Throughout the set-up part, every node should decide whether or not it might become a cluster-head, supported its energy. Electoral cluster-heads broadcast a billboard message to any or all different nodes claiming to be the new cluster-heads by victimization non-persistent CSMA Once the clusters area unit designed, the system enters into the steady-state part.



International Journal of Advanced Information Science and Technology (IJAIST)ISSN: 2319:2682Vol.4, No.11, November 2015DOI:10.15693/ijaist/2015.v4i2.289-299

Fig. 1. The operations of BMA (top diagram) and TDMA (bottom diagram) are divided into rounds. The clusters are formed during the set-up phases. Each round ends after a predefined time and then the whole process is repeated.

During each contention period, all nodes keep their radios on. The contention period follows a TDMAlike schedule: each node is assigned a specific slot and transmits a 1-bit control message during its scheduled slot if it has data to transmit; otherwise, its scheduled slot remains empty. A node with data to transmit is called a source node.



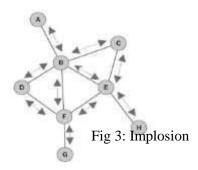
After the contention period is completed, the clusterhead knows all the nodes that have data to transmit. The cluster-head set up and broadcasts a transmission schedule for the source nodes. After that, the system enters into the data transmission period, as shown in Fig. 1. If none of the non-clusterhead nodes have data to send, the system proceeds directly to an idle period.

Literature survey

: A. Flooding algorithm:

In this method, a node sends a copy of giving data to each of its adjacent nodes in order for part of data to be dispersed in network while a node received a new data, sends it to its adjacent node except the one from which data was received .

This process continues until all nodes receive a copy of data. In this method the time for a group of nodes to receive and send some data is called a round Figure 2 shows the flooding method.



This method –in addition to its application- has some shortcomings which are as follows:

Implosion: in this method one node sends data to its adjacent nodes without considering whether they have received the data. This causes accident. Figure 3 shows this issue.

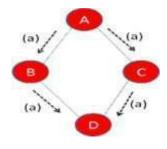
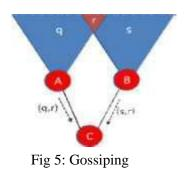


Fig 4: overlap

As figure 3 shows, node A begins data transfer to its adjacent nodes B and C. B and C receive the data and both send it to D.

Overlap: sensors usually cover common geographical areas and usually collect and transfer the environmental data common between two nodes. Figure 4 shows how the two nodes A and B collect common data and transfer it to their common adjacent node.



B. Gossiping method:

This method uses accidental process to save energy and can be a useful alternative for all-dispersion method. In this method, data is sent accidentally to one adjacent node instead of equal sending of data to all adjacent nodes. If a node receives data from its adjacent node, it can send that data to the same node if being elected accidentally. The reason is shown in figure 5].

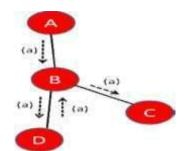


Fig 6: SPIN

As shown in figure 5, if node-D never sends its data back to node B, node C will not receive any data. Although this method transfers data rather slowly, energy consumption reduces. This method prevents accident to a great extent, but presents solution for overlap.

C. SPIN method:

Two key solutions of SPIN protocols for removing the above-mentioned problems in all dispersion method are using discussion and comparison of resources. In order to remove accident and overlap, SPIN nodes use discussion with each other before sending data. Also nodes evaluate their resources before sending data. Each sensor nodes has its own special resource manager that monitors energy consumption. Application programs evaluate resource manager before sending or processing data. This helps sensors to stop some special activities at the time of energy constraint. Meta data produced in SPIN as data agents must have smaller volume in comparison with data of which Meta data is agent. Also, if two pieces of data are separate, their Meta data must have this feature too

B.1: SPIN message

Nodes in SPIN use three massages to communicate with each other:

ADV: It is used for the propagation of new data. When a node of SPIN has data to share, it can do this by sending the relevant Meta data.

REQ: It is used for calling data. A SPIN node uses this message when real data is needed.

DATA: It contains data message. DATA messages contain real data collected by sensors. They consist of a series of Meta data.

B.2: SPIs-1 method:

Three-phase hand-shaking: this method is a simple method of hand-shaking for dispersion and wasting data in network. It acts in three phases. In each phase, it uses one of the messages described in B.1. The protocol starts when a node gains new data and wants to disperse it. The node names the new data and sends an ADV message to its adjacent nodes. When receiving the ADV message, adjacent node examine if they have received such data. If not, the adjacent node sends a REQ message to the transmitter as response in order to send the recalled data. Protocol is completed by sending the given data i.e. sending DATA message in response to REQ message. Figure 6 shows an example of SPIN-1 protocol.

Receiving an ADV message through node A. node B examines whether or not it has all propagated data. Otherwise, node B sends back an REQ message to node A in which all data node B needs is listed. Having received an REQ message, node A extracts the requested data and sends them to node B by a DATA message. Then node B produces a new ADV message in which it propagates its received new data to its all adjacent nodes, but it does not send ADV message to node A. That is because node B knows that node A already has the data. Then, these nodes send the propagations of new data to their adjacent nodes and protocol continues. The most important advantages of SPIN-1 are its simplicity, locality, and non-dependence to a special discipline. This advantages result in the simple application of this method in any network.

D. The conducted dispersion method

In this method, transmitters as well as receivers use attributes to specify the produced or required data. The aim of this method is to find an efficient multidirectional route between transmitters and receivers. In this method, each duty is reflected as a request in which a collection of attribute-value pairs to fulfill a duty is dispersed in the environment. In this method, each node remembers the node from which it has received the data. Some features of conducted dispersion methods in network which make distinguish them from the traditional ones are as follows:

1. Data conducted dispersion method is a database method and is based on this fact that all communications in a sensor network use interests to specify the named data.

2. In contrast to traditional networks that have end-to-end transmission method, this method uses pitch-to-pitch or adjacent node-to-adjacent node communication.

3. In data conducted dispersion method, nodes don't have an overall equal address, but each node must be locally separable from its adjacent node. Because each node can process data, the volume of International Journal of Advanced Information Science and Technology (IJAIST) ISSN: 2319:2682 Vol.4, No.11, November 2015 DOI:10.15693/ijaist/2015.v4i2.289-299

data in network can be reduced and data can be sent

briefly.

	Classification	Mobility	Position Awareness	Power Usage	Negotiation based	Data Aggregation	Localization	QoS	State Complexity	Scalability	Multipath	Query based
SPIN	Flat	Possible	No	Limited	Yes	Yes	No	No	Low	Limited	Yes	Yes
Directed Diffusion	Flat	Limited	No	Limited	Yes	Yes	Yes	No	Low	Limited	Yes	Yes
Rumor Routing	Flat	Very Limited	No	N/A	No	Yes	No	No	Low	Good	No	Yes
GBR	Flat	Limited	No	N/A	No	Yes	No	No	Low	Limited	No	Yes
MCFA	Flat	No	No	N/A	No	No	No	No	Low	Good	No	No
CADR	Flat	No	No	Limited	No	Yes	No	No	Low	Limited	No	No
COUGAR	Flat	No	No	Limited	No	Yes	No	No	Low	Limited	No	Yes
ACQUIRE	Flat	Limited	No	N/A	No	Yes	No	No	Low	Limited	No	Yes
EAR	Flat	Limited	No	N/A	No	No	·	No	Low	Limited	No	Yes
LEACH	Hierarchical	Fixed BS	No	Maximum	No	Yes	Yes	No	CHs	Good	No	No
TEEN & APTEEN	Hierarchical	Fixed BS	No	Maximum	No	Yes	Yes	No	CHs	Good	No	No
PEGASIS	Hierarchical	Fixed BS	No	Maximum	No	No	Yes	No	Low	Good	No	No
MECN & SMECN	Hierarchical	No	No	Maximum	No	No	No	No	Low	Low	No	No
SOP	Hierarchical	No	No	N/A	No	No	No	No	Low	Low	No	No
HPAR	Hierarchical	No	No	N/A	No	No	No	No	Low	Good	No	No
VGA	Hierarchical	No	No	N/A	Yes	Yes	Yes	No	CHs	Good	Yes	No
Sensor aggregate	Hierarchical	Limited	No	N/A	No	Yes	No	No	Low	Good	No	Possible
TTDD	Hierarchical	Yes	Yes	Limited	No	No	No	No	Moderate	Low	Possible	Possible
GAF	Location	Limited	No	Limited	No	No	No	No	Low	Good	No	No
GEAR	Location	Limited	No	Limited	No	No	No	No	Low	Limited	No	No
SPAN	Location	Limited	No	N/A	Yes	No	No	No	Low	Limited	No	No
MFR, GEDIR	Location	No	No	N/A	No	No	No	No	Low	Limited	No	No
GOAFR	Location	No	No	N/A	No	No	No		Low	Good	No	No
SAR	QoS	No	No	N/A	Yes	Yes	No	Yes	Moderate	Limited	No	Yes
SPEED	QoS	No	No	N/A	No	No	No	Yes	moderate	Limited	No	Yes

Fig 7 Classification and comparison of routing protocols in wireless sensor networks

Conclusion:

Both theoretical analysis and simulation show:

The energy performance of BMA, as an intracluster MAC scheme, relative to E-TDMA depends on the sensor node traffic offer load (parameter), the data and control packet sizes, the number of sensor nodes within the cluster (parameter), and, in some cases, the number of sessions per round (parameter). BMA delivers better performance than E-TDMA for low and medium traffic loads (i.e.,) given large data packets, small control packets, and few cluster nodes. E-TDMA always provides better energy performance than conventional TDMA.

BMA provides lower average packet latency than E-TDMA. For very high values of, both schemes have similar average packet latencies. As goes to zero, the average packet latency in E-TDMA grows exponentially, but in BMA stays relatively low. Both energy models provide similar results when used to compare the performance of BMA against TDMA and E-TDMA. In most event-driven applications, the system parameters and the data packet size can be constrained such that BMA delivers a superior performance. For example, to keep less than 0.5 and the data packet large, sensor nodes could aggregate their sensing information from two or more events into one packet. To keep the number of nodes within a cluster small, the whole network could be divided into a large number of clusters. The optimization process as described, it can be used to obtain the optimum number of clusters.

Both energy models can be extended by allowing the possibility of bit-errors occurrences during contention periods.

REFERENCES

 I. F. Akyildiz, W. Su, Y. Sankarasubramaniam and E. Cayicri, —A survey on sensor networks, *II IEEE Communications*, vol. 33, pp. 102–114, Aug. 2002.

- [2] F. Zhao and L. Guibas, Wireless Sensor Networks: An information Processing Approach, San Francisco: Morgan Kaufmann,2004.
- [3] A. HAC, Wireless Sensor Network Disigns, West Sussex, England: Wiley, 2003.
- [4] B. Holt, L. Doherty, and E. Brewer, IFlexible Power Scheduling for Sensor Networks,II in Proc. IEEE/ACM Third International Symposium on Information Processing in Sensor Networks,, (IPSN) pp. 205–214, Apr. 2004.
- [5] W. Ye, J. Heidermann and D. Estrin, —An energy-efficient mac protocol for wireless sensor networks, II in *Proc. IEEE INFOCOM*, vol. 3, 2002, pp. 1567–1576.
- [6] W. R. Heinzelman, A. P. Chandrakasan and H.Balakrishnan, —An application-specific protocol architecture for wireless microsensor networks, II IEEE Trans. Wireless Communications, vol. 1, no. 4, pp. 660–670, Oct. 2002.
- [7] G. Pei and C. Chien, —Low power tdma in large wireless sensor networks, II in *Proc. MILCOM*, 2001, pp. 347–351.
- [8] K. Sohrabi and G. J. Pottie, —Performance of a novel self-organization protocol for wireless ad-hoc sensor networks, ll in

Proc. Vehicular Technology Conference, vol. 2, Anchorage, Alaska, 1999, pp. 1222–1226.

International Journal of Advanced Information Science and Technology (IJAIST) ISSN: 2319:2682 Vol.4, No.11, November 2015 DOI:10.15693/ijaist/2015.v4i2.289-299

- [9] B. Hohlt, L. Doherty and E. Brewer, —Flexible power scheduling for sensor networks, II in Proc. IEEE/ACM Third International Symposium on Information Processing in Sensor Networks, (IPSN), 2004, pp. 205–214.
- [10] M. Stemm and R. H. Katz, —Measuring and reducing energy consumption of network interfaces in hand-held devices,II *IEICE Trans. On Communications*, vol. E80-B, no. 8, pp. 1125–1131, 1997.
- [11] Y. Sankarasubramaniam, I. F. Akyildiz and S. W. McLaughlin, —Energy efficiency based packet size optimization in wireless sensor networks,II in Proc. of the First IEEE International Workshop on Sensor Network Protocols and Applications, Anchorage, Alaska, 2003, pp. 1–8.
- [12] V. Raghunathan, C. Schurgers, S. Park and M.B. Srivastava, —Energy-aware wireless microsensor networks, II IEEE Signal Processing, vol. 19, issue 2, pp.40–50, March. 2002.
- [13] L. Kleinrock and F.Tobagi, —Packet switching in radio channels: Part i — carrier sense multiple-access modes and their throughput-delay characteristics,II *IEEE Trans. on Communications*, vol. 23, no. 12, pp. 1400–1416, 1975.
- UCB/LBNL/VINT, —The network simulator ns-2,II May
 2002. [Online]. Available: http://www.isi.edu/nsnam/ns/

- K. Fall and K. Varadham, —The ns manual, I May 3, 2005.[Online]. Available: http://www.isi.edu/nsnam/ns/doc/ns doc.pdf
- [16] A. El-Hoiydi, —Aloha with preamble sampling for sporadic traffic in ad hoc wireless sensor networks, II in Proc. IEEE International Conference on Communications, vol. 5, 2002, pp. 3418–3423.
- [17] A. Wang and A. Chandrakasan, —Energy-efficient dsps for wireless sensor networks, II IEEE Signal Processing, vol. 19, issue 4, pp. 68–78, July 2002.
- [18] C. N. T. Jr., *Wireless Networking*. New Jersey: Prentice Hall, 2002.
- [19] S. Bandyopadhyay and E. J. Coyle, —An energy efficient hierarchical clustering algorithm for wireless sensor networks, II in *Proc. IEEE INFOCOM*, 2003, pp. 1713–1723.
- [20] A. Manjeshwar and D. P. Agrawal, —Teen: a routing protocol for enhanced efficiency in wireless sensor networks, II in Proc. IEEE 15th International Symposium on Parallel and Distributed Processing, 2001, pp. 2009–2015.
- [21] J. Li and G. Y. Lazarou, —A bit-map-assisted energy-efficient mac scheme for wireless sensor networks, II in Proc. IEEE/ACM Third International Symposium on Information Processing in Sensor Networks,, (IPSN) pp. 55–60, Apr. 2004.